REDD and Climate Change Mitigation: Economic Perspectives

Brent Sohngen AED Economics, The Ohio State University Sohngen.1@osu.edu

University Fellow, Resources For the Future



DEPARTMENT OF AGRICULTURAL, ENVIRONMENTAL, AND DEVELOPMENT ECONOMICS

Key Points

- Scale of deforestation and the economic potential motivates REDD discussion
- How much does REDD cost?
- Important to move towards policy, but there are some policy issues that need additional consideration.

Deforestation is a large source of global emissions

Other 3% Forestry and Deforestation **Energy Supply** 17% 26% Agriculture 14% Transport 13% Residential and Industry Commercial 19% **Buildings** 8%

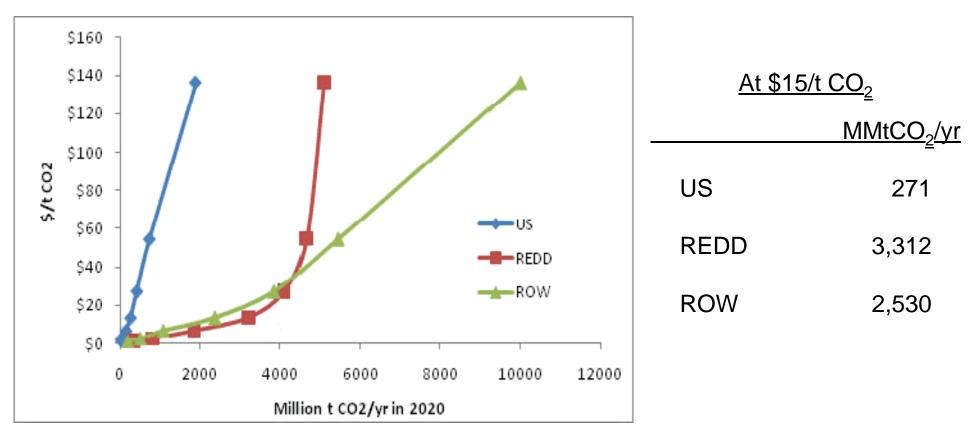
Proportion of the World's GHG Emissions from Various sources.

(IPCC - AR4)

REDD Mitigation Potential

Comparison to US and ROW

Estimates for 2020



From Global Timber Model (Sohngen and Mendelsohn, 2007; Sohngen and Sedjo, 2006)

REDD: Range of costs

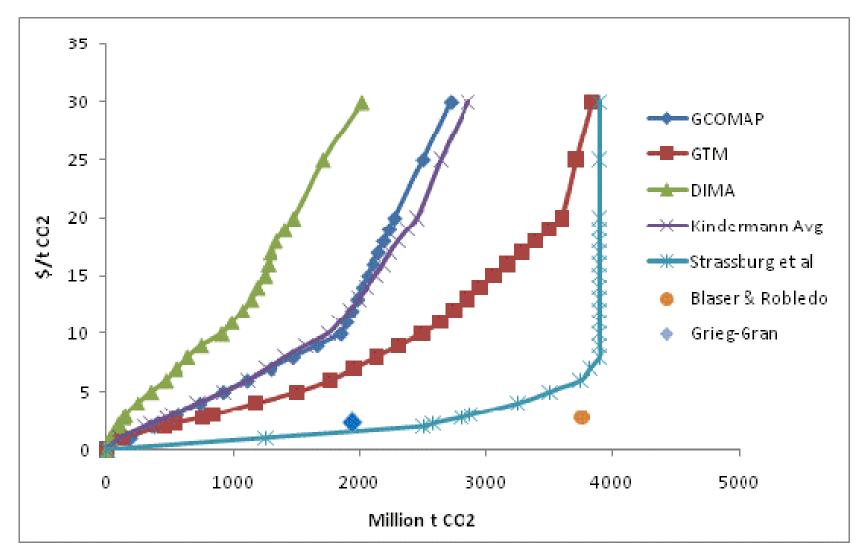
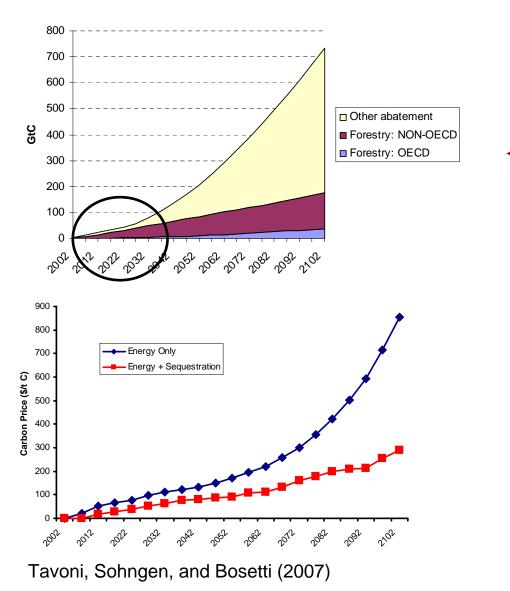


Figure from Murray et al., (2009)

Implications of REDD...

Cumulative Carbon Abatement



550 ppm stabilization policy:

REDD is >70% of abatement potential over the next 25 years

REDD reduces carbon prices by 40-50% over the next century

Stabilization at 550 ppm

	US	Other Temperate	Tropics	Total
	Present Value of Carbon Asset (Billion US\$)			
Baseline	\$111	\$594	\$1,153	\$1,858

Stabilization at 550 ppm

	US	Other Temperate	Tropics	Total
	Present Value of Carbon Asset (Billion US\$)			
Baseline	\$111	\$594	\$1,153	\$1,858
Scenario	\$168	\$919	\$2,024	\$3,111

Stabilization at 550 ppm

US	Other Temperate	Tropics	Total
Present Value of Carbon Asset (Billion US\$)			
\$111	\$594	\$1,153	\$1,858
\$168	\$919	\$2,024	\$3,111
\$57	\$325	\$871	\$1,253
	Prese \$111 \$168	USTemperatePresent Value of Carbo\$111\$594\$168\$919	USTemperateTropicsPresent Value of Carbon Asset (Billion\$111\$594\$1,153\$168\$919\$2,024

Stabilization at 550 ppm

	US	Other Temperate	Tropics	Total
	Present Value of Carbon Asset (Billion US\$)			
Baseline	\$111	\$594	\$1,153	\$1,858
Scenario	\$168	\$919	\$2,024	\$3,111
Gain	\$57	\$325	\$871	\$1,253

Benefit of Including Forests: Consumption gain = \$3 trillion

Stabilization at 550 ppm

	US	Other Temperate	Tropics	Total
	Present Value of Carbon Asset (Billion US\$)			
Baseline	\$111	\$594	\$1,153	\$1,858
Scenario	\$168	\$919	\$2,024	\$3,111
Gain	\$57	\$325	\$871	\$1,253
Annual Value of Gain	\$2.87	\$16.37	\$43.88	\$63.12

<u>Transfer to Developing Countries:</u> \$44 billion per year <u>Average Payment</u> = \$70/ha/yr

Relationship between carbon prices and land rental prices on the ground?

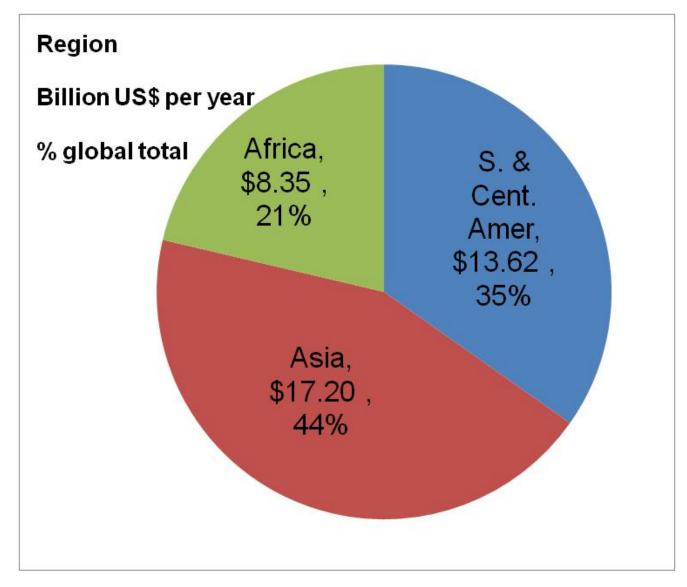
Annual Rental Values (\$/ha/yr)

	$P^{C} = $ \$1.40 t CO_{2}^{-1}	$P^{C} = $ \$13.6 t CO_{2}^{-1}	$P^{C} = 27 tCO_{2}^{-1}	tCO2/ha
South Amer.	\$29.84	\$298.46	\$596.98	444
Cent. Amer.	\$23.22	\$232.66	\$465.83	345
SE Asia	\$32.93	\$329.55	\$659.37	500
Africa	\$24.97	\$249.83	\$499.79	370

<u>Annual Rent/ha = (R^c)*(tC/ha)</u>

Where would the payments go?

550 ppm Stabilization Policy

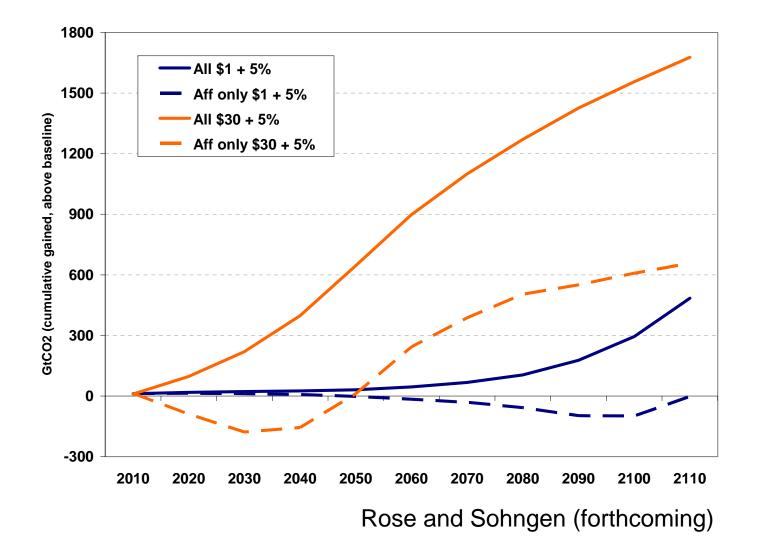


Additional Policy Issues

- REDD = 3.3 billion t CO2 at \$15/t CO2.
 That's a lot of carbon... is it realistic?
- Political Instability, governance, etc.
 - Potentially affects a large share of the carbon
 - Maybe >50%.
- Still leaves quite a bit of carbon available.

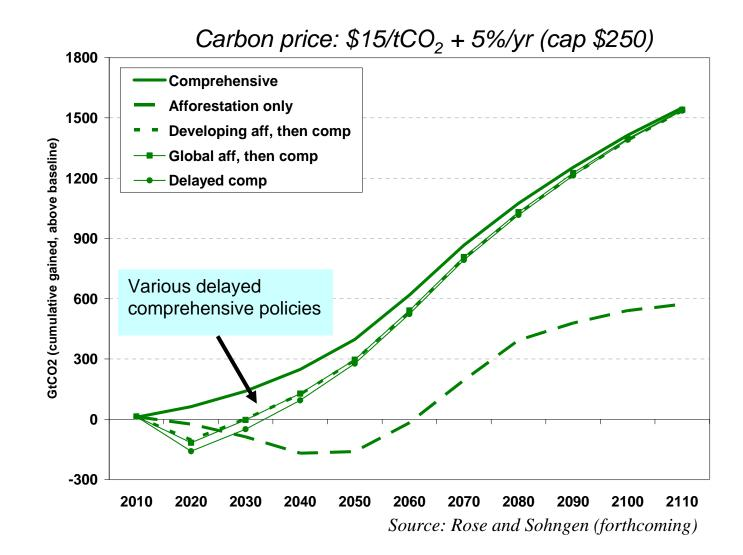
Alternative View on Realism Question

• Can we afford a policy that ignores deforestation?



Several Policy Questions

• We do have some time to develop REDD policy.



There are Additional Questions/Concerns with REDD

- Measuring, Monitoring and Verification.
 - Seem to be \$1-2/t CO2 (Antle et al., 2003; Mooney et al., 2004; Antinori and Sathaye, 2007, etc.)
- <u>Contract design</u>: Can we design contracts that provide incentives for landowners to maintain and enhance carbon on their land.
 - <u>Permanence</u>: Natural disturbance and other factors handled through contract design.
 - Land tenure/governance
- Other competing land uses (ag and biofuels).
 - Do raise costs of REDD. Scope unknown globally at present.
- Extent of "market"/leakage

Conclusions

- REDD Potential is large:
 - 3.3 billion t CO_2 /yr at \$15/t CO_2
 - Some may be difficult to obtain
- Large transfer of \$\$ to developing countries.
- Can wait to continue working on developing better policy
 But probably can't wait to develop the perfect policy.
- There are some important issues that still need to be addressed:
 - Measuring/monitoring/verification
 - Leakage/permanence/etc.